Reaching Home: Canada's Homelessness Strategy

Community Homelessness Report

LAMBTON COUNTY

2020-2021

TEMPLATE FOR COMMUNITIES

SECTION 1: COMMUNITY CONTEXT

Overview

1.1 Highlight any efforts and/or issues related to the work that your community has done to **prevent and/or reduce homelessness** over the last year.

In response to the increase in homelessness and housing instability brought on by COVID-19, the County of Lambton introduced a number of practices and services to prevent and reduce homelessness. These included widespread diversion efforts among internal case managers and external service providers, as well as the creation of an overflow shelter program providing emergency housing and supports to over 200 community members every month, strengthened partnerships with local service providers, the introduction of cross-agency joint outreach services and demand-side solutions for increasing our community's outflow from homelessness.

In order to drastically increase outflow from homelessness, a new integrated team between Ontario Works and Homelessness Prevention departments was introduced that included Community Support Workers (CSWs) dedicated to help those staying in the emergency shelter system progress along the housing continuum. The CSWs provided rapid re-housing supports and ongoing tenancy supports to clients, working closely with Ontario Works to develop coordinated case management plans. A new Landlord Engagement Support Worker increased the available affordable units to this integrated team and our partner

1.2 Highlight efforts and/or issues related to the work of **increasing access to safe, adequate housing** in your community over the last year.

In an effort to increase access to safe adequate housing, the County of Lambton introduced the Rental Assistance Program (RAP). The RAP supplement helped individuals experiencing homelessness cover the cost of rent while waiting for additional financial supports or employment to begin. From 2020-21, approximately 44 households were able to afford rental housing with the assistance of monthly RAP payments.

In partnership with Lambton's Housing Services, County Staff identified and selected households to participate in the Canada-Ontario Housing Benefit (COHB) program. A total of 77 households received COHB payments to prevent homelessness, from the outset of the program in April 2020 to March of 2021. These individuals and families were referred from the centralized waitlist for rent-geared-to-income, as well as from the emergency shelter system.

In 2020, the County hired a Landlord Engagement Support Worker (LESW) through Lambton's Reaching Home sub-project

1.3 What impact has COVID-19 had on your community's progress with designing and implementing Coordinated Access and a Homelessness Management Information System (HMIS)?

The COVID-19 pandemic has created increased pressure on Lambton's homelessness system, which has required pooled efforts and resources from all of our community service providers. This event accelerated and strengthened partnerships with local Indigenous leadership such as the Sarnia-Lambton Native Friendship Centre (SLNFC), who sit on Lambton's newly formed Community Advisory Board (CAB). The introduction of the CAB in 2020 facilitated strong communicative partnerships between homelessness prevention service providers, and guided the design and implementation of Coordinated Access across multiple community access points. Outside of these Coordinated Access points, the pandemic has enabled us to build strong relationships with external systems, including corrections. In partnership with the John Howard Society of Sarnia-Lambton, the County clarified pathways out of homelessness for clients, and offered diversion training to staff.

In order to provide primary care to those accessing emergency shelter during COVID-19, the County partnered with the local Community Health Centre as well as Lambton Public Health. This joint outreach initiative strengthened our partnerships with primary care organizations, whereby we were able to introduce harm reduction, COVID-19 testing, sexual health services, Hepatitis C services, and comprehensive wellness checks.

The County continued to work towards introducing and establishing HIFIS locally, which remained on track despite COVID-19. Due to the provincial stay-at-home order we were unable to conduct homelessness enumeration as planned in mid-April. However, we have continued to develop our by-name list through excel spreadsheets in the interim, and will host the fulsome BNL in HIFIS after consent is obtained during the June 21st enumeration. Lambton was also successfully selected as one of six new Built for Zero (BFZ) communities in 2020, which has allowed us to measure our continued progress towards a quality Coordinated Access System and BNL throughout COVID-19.

	Colaboration between indigenous and Non-indigenous Organizations	
1.4	 a) With respect to the design and implementation of Coordinated Access and a Homelessness Management Information System (HMIS), has there been collaboration between local Indigenous and non-Indigenous organizations and, where applicable, the Indigenous Community Advisory Board (CAB)? b) Describe how this collaboration was undertaken and how it impacted the design and implementation 	Yes
	Access and/or the HMIS. How will it be strengthened in the future?	Tor Coordinated
both service plans enum Through SLNF continus intake	County of Lambton has collaborated with the Sarnia-Lambton Native Friendship Centre (SLNFC) in the in Coordinated Access and HIFIS. The SLNFC is one of Lambton's six coordinated access points, and will be providers to pilot and report into HIFIS locally. As a partner and CAB member, the SLNFC has been it into the into the community. For example, ahead of Lambton's 2021 has been in the community. For example, ahead of Lambton's 2021 has been in the community of Lambton, representatives from SLNFC offered culturally appropriate training to County staff and voluntees agh meetings with Lambton's Community Advisory Board, a new Housing Support Worker position was acceptable. Which will assist Indigenous individuals and families experiencing homelessness to progress through the Housing Support Worker will report housing placements into HIFIS and assess clients using the tool and triage assessment selected for Coordinated Access. Inally, the County has also hired an Indigenous Lead Community Support Worker (CSW), which has street erships with local reserves and allowed us to prioritize services for community members with Indigenous services.	be one of the first ntegral to the omelessness ers. established at the other the housing the common
1.	riencing homelessness.	
1.5	a) With respect to the completion of the Community Homelessness Report (CHR), was there collaboration between local Indigenous and non-Indigenous organizations and, where applicable, the	Yes

Indigenous CAB?	
b) Describe when this collaboration occurred and what parts of the CHR were informed by these effort	S.
In preparation for submission of the CHR, CAB members reviewed and approved of report content. As a CA Coordinated Access point the Sarnia-Lambton Native Friendship Centre was involved in the approval process opportunity to recommend changes to content. The SLNFC also sits on Lambton's Housing and Homelessne Committee, which offers further input towards local housing and homelessness planning.	s and given the
1.6 a) Does your community have a separate Indigenous CAB?	No

	SECTION 2: COORDINATED ACCESS AND HOMELESSNESS MANAGEMENT INFORMATION SYSTEM (HMIS) SELF-ASSESSMENT						
	Governance						
2.1	Is there a governance model for Coordinated Access and has a Coordinated Access lead organization(s) been identified?	Yes					
2.2	Is there a governance model for your HMIS and has a HMIS lead organization(s) been identified?	Yes					
2.3	Do all service providers receiving funding through the Designated Communities stream to deliver one or more projects participate in Coordinated Access?	Yes					
	Homelessness Management Information System (HMIS)						
2.4	a) Does your community have an HMIS to manage individual-level data and service provider information for Coordinated Access?	Yes					
	b) In your community, is HIFIS the HMIS that is being used or will be used?	Yes					
2.5	Has either a Data Provision Agreement been signed with Employment and Social Development Canada (ESDC) if your community is currently using HIFIS or a Data Sharing Agreement been signed with ESDC if your community is currently using an equivalent HMIS?	Yes					
2.6	Do you have a set of local agreements to manage privacy, data sharing and client consent in compliance to municipal, provincial and federal laws?	Yes					
2.7	Have you established safeguards to ensure the data collected is secured from unauthorized access?	Yes					

Access Points to Sorvice

	Access Fullits to Service	
2.8	Are access sites available in some form throughout the DC geographic area so that the Coordinated Access system serves the entire DC geographic area?	Yes
2.9	Are there processes in place to monitor if there is easy and equitable access to the Coordinated Access system and respond to any emerging issues, as appropriate?	Under development
2.10	Are there processes in place that ensure no one is denied access to service due to perceived housing or service barriers?	Under development
	Triage and Assessment	
2.11	Is the triage and assessment process documented in one or more policies/protocols, including an intake protocol for entering people into the Coordinated Access system and/or HMIS when they (re)connect with an access point?	Under development
2.12	Is the same common assessment tool used for all population groups experiencing homelessness (for example, youth, women fleeing violence, Indigenous peoples)?	Under development
	Vacancy Matching and Referral	
2.13	Is the vacancy matching and referral process documented in one or more policies/protocols, including how vacancies are filled from the Coordinated Access Resource Inventory according to agreed-upon prioritization and referral protocols?	Under development
2.14	Are all housing resources funded through the Designated Communities stream identified as part of the Coordinated Access Resource Inventory?	Under development
2.15	For each housing resource in the Coordinated Access Resource Inventory, have eligibility requirements been documented?	Under development

	phonization ontona, and the order in which they will be applied, been documented:	
2.17	Do the vacancy matching and referral policies/protocols specify how individual choice in housing options will be respected (allowing individuals and families to reject a referral without repercussions) and do they include processes specific to dealing with vacancy referral challenges, concerns and/or disagreements (including refusals of referrals)?	Under development
2.18	Are vacancies from the Coordinated Access Resource Inventory filled using the list of people waiting for housing resources who are offer-ready (i.e., the unique identifier list filtered to a Priority List)?	Under development

SUMMARY

The table below provides a summary of the work your community has done so far to implement Reaching Home's minimum requirements for Coordinated Access and an HMIS.

Yes	Under development	Not yet started	
8	10	0	

SUMMARY COMMENT

2.19 Are there particular efforts and/or issues that you would like to highlight for this reporting period related to your

community's work to achieve the Reaching Home minimum requirements? In particular, please describe your community's efforts to set-up or improve the Coordinated Access governance structure, including processes to ensure that policies and protocols as approved by the governance group(s) are being implemented across the system as intended to achieve desired results.

In the 2020-2021 fiscal year, the County of Lambton identified 6 key access points throughout the geographical area to deliver Coordinated Access services. In addition to these agencies, the Community Advisory Board (CAB) was established to exercise proper leadership for the planning, implementation and ongoing management of the Coordinated Access System. The CAB meets monthly to approve funding decisions for Reaching Home sub-projects, and the County began engagement with the CAB around Coordinated Access and HIFIS implementation in January of 2021. HIFIS was installed on the County's server in November of 2020, and a HIFIS data provision agreement was signed with ESDC. Data provision practices have been developed and governance policies and protocols are under development, to be brought to the CAB representatives for approval ahead of implementation. Lambton County's By-Name List (BNL) is under development, and will await three months of balanced data after the implementation of a new intake process to achieve quality status. This BNL will host clients who have provided consent ahead of and after Lambton's point-in-time count and enumeration surveys on June 23rd. A common intake form has been developed and is in use among Coordinated Access points. This facilitates data collection among key partner organizations, generating real-time inflow and outflow data on clients within the County's homelessness system.

PUBLIC ACCESS TO RESULTS

2.20 As outlined in the Directives, communities are required to make results of the CHR publicly available. How will the public have access to the summary results of this CHR? For example, which website will be used to publish the results?

nave access to the summary results of this crimer for example, which website will be used to publish the results:
Thave decede to the cultimary results of the orther for example, which we believe to publich the results.
The Community Homelessness Report will be made available to the public through the County of Lambton's website, on the "Homelessness Prevention" page under the "Resident Services" tab.

SECTION 3: COMMUNITY-LEVEL DATA 2020-2021 **Community-Level Data Context** a) Does your community use the Reaching Home definition of chronic homelessness? Yes Does your community update chronic homelessness status over time? Yes 3.2 a) When your community asks individuals and families where they lived before they became 3.3 Yes - there is no homeless, is the "prior living situation" defined as where they were immediately before time gap homelessness? 3.4 Do you have a written policy/protocol that specifies the number of days of inactivity after which Yes state is changed from "active" to "inactive"? Stop 1 Soloct Data Source

	Step 1. Select Data Source			
3.5	Does your community currently have a unique identifier list (a List) that has the foll	owing character	istics:	
	3.5.1 Unduplicated information for each individual/household		Yes	
	3.5.2 Contained in one document/database		Yes	
	3.5.3 Includes people experiencing homelessness who are active		Yes	
	3.5.4 Consent given to be on the List		Not yet	
3.6	Does the List have any data that can be reported for this reporting period (i.e., Apr March 31, 2021)?	il 1, 2020, to	Select one	
	Step 2. Define the Data			
3.7	What is the date range for available data from the List this fiscal report?			
	First date in reporting period: Y	YYY-MM-DD		
	Last date in reporting period: Y	YYY-MM-DD		
3.8	a) Which household types does the List include? Select all that apply.			
	☐ Single adults ☐ Unaccompanied youth ☐ Families			
	b) Does the List include family members like dependents, or just the head of house	ehold?	Select one	
	c) Can the List report data by unique individuals? This means that each family mention be reported separately.	nber will	Select one	
	Step 3. Report the Data			

3.9 Complete the Population Groups table below using the date range indicated in Question 3.7.

a) Report the number of unique individuals (or households where not available) who:								
Priority Population Groups – Mandatory Reporting	3.9.1 Were homeless (Measures Cumulative Homelessness)	3.9.2 Were new to homelessness (Measures Inflow)	3.9.3 Returned to homelessness from housing (one or more times) (Measures Inflow)	3.9.4 Returned to homelessness from transitional status (one or more times) (Measures Inflow)	3.9.5 Returned to homelessness from unknown status (one or more times) (Measures Inflow)	3.9.6 State changed from inactive to active (one or more times) (Measures Inflow)		
Overall homeless								
Chronically homeless								
Indigenous peoples								
Priority Population Groups – Mandatory Reporting			3.9.7 Moved from homelessness to housing (one or more times) (Measures Outflow)	3.9.8 Status changed from homelessness to transitional (one or more times) (Measures Outflow)	3.9.9 Status changed from homelessness to unknown (one or more times) (Measures Outflow)	3.9.10 State changed from active to inactive (one or more times) (Measures Outflow)		
Overall homeless								
Chronically homeless								
Indigenous peoples								

b) Do you wish to report on any Additional Population Groups?						Select one	
Additional			3.9.3 Returned to	3.9.4 Returned to	3.9.5 Returned to	3.9.6 State	

Groups – Optional Reporting	3.9.1 Were homeless (Measures Cumulative Homelessness)	3.9.2 Were new to homelessness (Measures Inflow)	homelessness from housing (one or more times) (Measures Inflow)	homelessness from transitional status (one or more times) (Measures Inflow)	nomelessness from unknown status (one or more times) (Measures Inflow)	(one or more times) (Measures Inflow)
Select one						
Select one						
Select one						
Select one						
Select one						
Other						
Additional Population Groups – Optional Reporting			3.9.7 Moved from homelessness to housing (one or more times) (Measures Outflow)	3.9.8 Status changed from homelessness to transitional (one or more times) (Measures Outflow)	3.9.9 Status changed from homelessness to unknown (one or more times) (Measures Outflow)	3.9.10 State changed from active to inactive (one or more times) (Measures Outflow)
Select one						
Select one						
Select one						
Select one						
Select one						
Other						
(Ontional) DL	oaso insort commont	horo				

^{*(}Optional) Please insert comment here

c) Please provide the definition(s) your community uses for each Additional Population Group.
Please insert definitions here

3.10 Complete the Prior Living Situations table below for all individuals (or households where not available) that were homeless for the date range indicated in Question 3.7.

	Public Institutions	Transitional Permanent Housing Housing		Unknown	Total
New to					0
homelessness					U
Returned to					0
homelessness					U
Total	0	0	0	0	0

SECTION 4: COMMUNITY-LEVEL OUTCOMES

Your answers in Section 3 indicate that your community currently has a unique identifier list. This will be called the List in this

secti	on.	u the List in this
	Step 1. Confirm List Comprehensiveness	
4.1	Is the List updated on a regular basis, monthly at minimum?	Select one
4.2	Does the List only currently include information about people experiencing chronic homelessness?	Select one
4.3	Does the List include individuals and families served through outreach to all locations (hotspots) across the community where people are living unsheltered (i.e., staying in places not meant for human habitation)?	Select one
4.4	Does the List include individuals and families across the community staying in all shelters for people experiencing homelessness (e.g., emergency shelters, hostels, hotel/motel stays paid for by a service provider)?	Select one
4.5	Does the List include individuals and families across the community staying in transitional housing?	Select one
4.6	Does the List include individuals experiencing homelessness across the community staying in institutions (e.g., jail or hospital)? (Note that if the stay exceeds your inactivity policy, their state on the List changes to inactive.)	Select one
4.7	Does the List include individuals and families across the community who are experiencing hidden homelessness?	Select one
4.8	Is the total number of people on the List served through outreach and in shelters as of March 31, 2021, higher than the number of people who were <i>unsheltered</i> or <i>in shelter</i> according to your most recent Point-in-Time (PiT) Count?	Select one
4.9	Consider your answers to Questions 4.1 to 4.8. In your opinion, does your List include all of the individuals and families experiencing homelessness in your community, as much as is possible right now?	Select one
	Cton 2 Define the Deta Cat	

Step 2. Define the Data Set

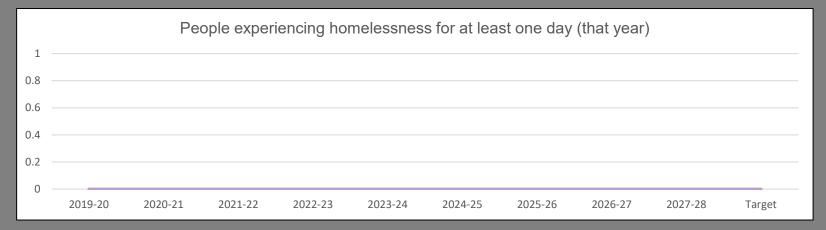
4.10	This question is not applicable. The community does not need to answer it.	Select one
4.11	Did you have the List in place on or before April 1, 2020?	Select one
	Step 3. Report the Data	

00	DE		TOO	MICC
CU	KE	UU	ICO	MES

4.12 - Outcome # 1: Fewer people experience homelessness overall (homelessness is reduced overall)

Given your answers in Steps 1 and 2, you can report annual result(s) for Outcome #1. Where applicable, add a target for 2027-28 in the far right box.

	2019-20	2020-21	2021-22	2022-23	2023-24	2024-25	2025-26	2026-27	2027-28	Target
People experiencing homelessness for at least one day (that year)										



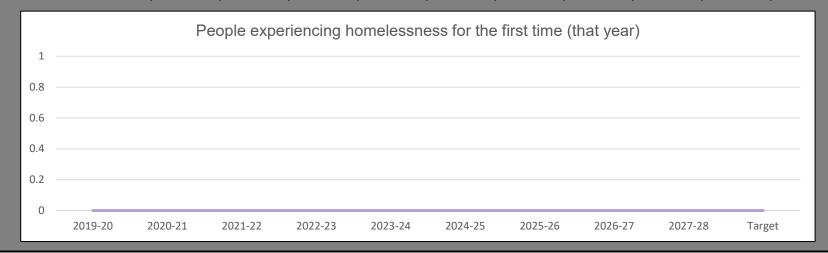
Please insert comment here

4.13 - Outcome #2: Fewer people experience homelessness for the first time (new inflows into homelessness are reduced)

Given your answers in Steps 1 and 2, you can report annual result(s) for Outcome #2. Where applicable, add a target for 2027-

28 in the far right box.

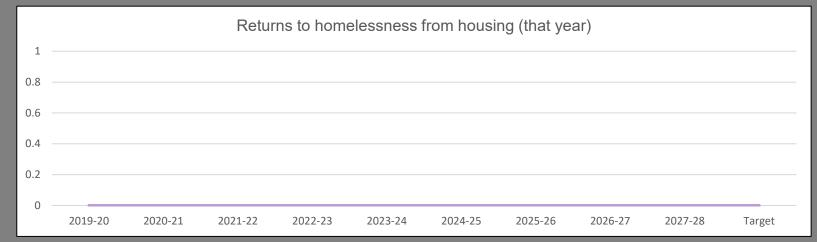
	2019-20	2020-21	2021-22	2022-23	2023-24	2024-25	2025-26	2026-27	2027-28	Target
People experiencing homelessness for the first time (that year)										



4.14 - Outcome #3: Fewer people return to homelessness from housing (returns to homelessness are reduced)

Given your answers in Steps 1 and 2, you can report annual result(s) for Outcome #3. Where applicable, add a target for 2027-28 in the far right box.

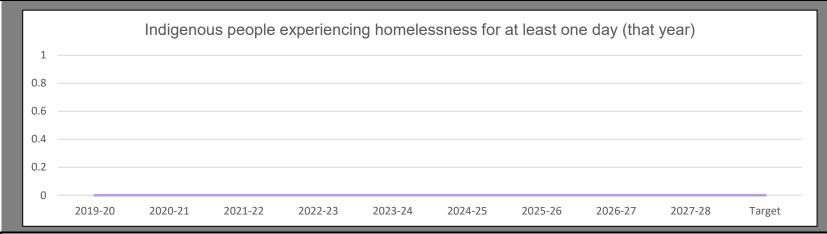
	2019-20	2020-21	2021-22	2022-23	2023-24	2024-25	2025-26	2026-27	2027-28	Target
Returns to homelessness from housing (that year)										



4.15 - Outcome #4: Fewer Indigenous peoples experience homelessness (Indigenous homelessness is reduced)

Given your answers in Steps 1 and 2, you can report annual result(s) for Outcome #4. Where applicable, add a target for 2027-28 in the far right box.

	2019-20	2020-21	2021-22	2022-23	2023-24	2024-25	2025-26	2026-27	2027-28	Target
Indigenous peoples experiencing homelessness for at least one day (that year)										



4.16 - Outcome #5: Fewer people experience chronic homelessness (chronic homelessness is reduced)

Given your answers in Steps 1 and 2, you can report annual result(s) for Outcome #5. Where applicable, add a target for 2027-28 in the far right box.

2019-20	2020-21	2021-22	2022-23	2023-24	2024-25	2025-26	2026-27	2027-28	Target
---------	---------	---------	---------	---------	---------	---------	---------	---------	--------

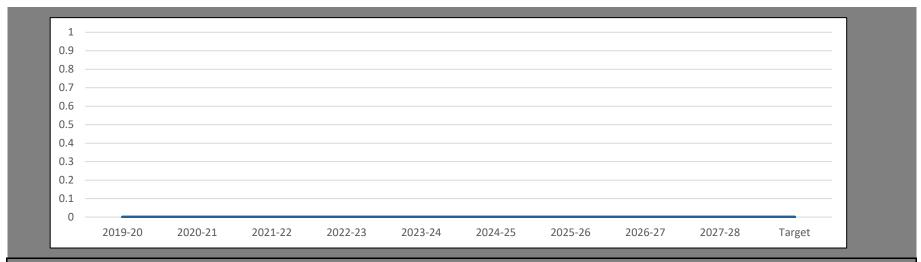
chroni homel	ic Iessn	periencing less for at lay (that										0	
			People	e experienc	ing chro	nic homel	lessness f	or at leas	t one day	that yea	ar)		
	1												
	0.8												
	0.6												
	0.4												
	0.2												
	0	2019-20	2020-21	2021-22	2022-23	2023-2	24 2024	-25 202	5-26 2	026-27	2027-28	Target	
*Pleas	se ins	sert commo											
				Additional	Outcon	nes Ident	tified by t	he Comm	nunity (O	ptional)			
(Option	onal) ome	#: population											
Addition	onal	population	group out	come.									

0.9												
0.7												
0.4												
0.2												
0.1												
0	2019-20	2020-21	2021-22	2022-23	3 2023-2	24 2024	-25 202	5-26 20	26-27 2	027-28	Target	
	2019-20		2021-22	2022-23	3 2023-2	24 2024	-25 202	5-26 20	26-27 2	027-28	Target	
0	2019-20		2021-22	2022-23	3 2023-2	24 2024	-25 202	5-26 20	26-27 2	027-28	Target	
*Please ins	2019-20 sert comm		2021-22	2022-23	3 2023-2	24 2024	-25 202	5-26 20	26-27 2	027-28	Target	
Please ins (Optional) Outcome	2019-20 sert comm	ent here		2022-23	3 2023-2	24 2024	-25 202	5-26 20	26-27 2	027-28	Target	
Please ins	2019-20 sert comm	ent here	tcome.							2027-28		

1												
0.9												
0.7												
0.6												
0.5												
0.4												
0.1												
0	2212.22	2000.01	2024.22				25 200		20.07			
	2019-20	2020-21	2021-22	2022-23	3 2023-2	24 2024	-25 202	5-26 20	26-27 2	027-28	Target	
Please ir	nsert comm	ent here*										
Please ir		ent here*										
(Optional Outcome	l) • #:											
(Optional Outcome	I)		tcome.									
(Optional Outcome	l) • #:	n group ou		2021-22	2022-23	2023-24	2024-25	2025-26	2026-27	2027-28	Target	
(Optional Outcome	l) • #:	n group ou		2021-22	2022-23	2023-24	2024-25	2025-26	2026-27	2027-28	Target	

1 —											
]
0.9											
0.8											
0.7											
0.5											
0.4											
0.3											
0.2											
0 —											
2019-2	0 2020-21	2021-22	2022-23	2023-24	2024-25	2025-26	2026-	27 20	27-28	Target	
Optional)											
Outcome #:											
Outcome #:	ion group ou	tcome.									
Optional) Outcome #: Additional populat			2021-22	2022-23	2023-24 2	n24-25 l20	125-26 12	026-27	2027-28	Target	1 _

1 -												
0.9 —												
0.7 —												
0.6 — 0.5 —												
0.1 —												
	2019-20	2020-21	2021-22	2022-23	3 2023-2	24 2024	-25 202	5-26 20	26-27 20	027-28	Target	
Optional)												
utcome #: dditional p		group ou	tcome.									
		2019-20	2020-21	2021-22	2022-23	2023-24	2024-25	2025-26	2026-27	2027-28	Target	
			_0_0_					_020 20			. d. got	
						<u> </u>						



COMMUNITY HOMELESSNESS REPORT SUMMARY

LAMBTON COUNTY 2020-2021

COORDINATED ACCESS AND HOMELESSNESS MANAGEMENT INFORMATION SYSTEM (HMIS) SELF-ASSESSMENT

SUMMARY

The table below provides a summary of the work the community has done so far to implement Reaching Home's minimum requirements for Coordinated Access and an HMIS.

How many of the Reaching Home minimum requirements has the community:

Met	Started	Not yet started
8	10	0

JUNINALLI COMINILIAI

Are there particular efforts and/or issues that you would like to highlight for this reporting period related to your community's work to achieve the Reaching Home minimum requirements? In particular, please describe your community's efforts to set-up or improve the Coordinated Access governance structure, including processes to ensure that policies and protocols, as approved by the governance group(s), are being implemented across the system as intended to achieve desired results.

In the 2020-2021 fiscal year, the County of Lambton identified 6 key access points throughout the geographical area to deliver Coordinated Access services. In addition to these agencies, the Community Advisory Board (CAB) was established to exercise proper leadership for the planning, implementation and ongoing management of the Coordinated Access System. The CAB meets monthly to approve funding decisions for Reaching Home sub-projects, and the County began engagement with the CAB around Coordinated Access and HIFIS implementation in January of 2021. HIFIS was installed on the County's server in November of 2020, and a HIFIS data provision agreement was signed with ESDC. Data provision practices have been developed and governance policies and protocols are under development, to be brought to the CAB representatives for approval ahead of implementation. Lambton County's By-Name List (BNL) is under development, and will await three months of balanced data after the implementation of a new intake process to achieve quality status. This BNL will host clients who have provided consent ahead of and after Lambton's point-in-time count and enumeration surveys on June 23rd. A common intake form has been developed and is in use among Coordinated Access points. This facilitates data collection among key partner organizations, generating real-time inflow and outflow data on clients within the County's homelessness system.

COMMUNITY-LEVEL DATA for 2020-2021

Based on the information provided in the Community Homelessness Report, the community does not have to report

community-level	data for 2020-202	1 and community	-level outcomes for	or the reporting po	eriod.	
What is the date ra	ange for available	data from the List fo	or this fiscal report?	•		
	First date in rep				MM-DD	
	 Last date in rep 	orting period:		YYYY-I	MM-DD	
Complete the Popu	ulation Groups tab	le below using the	date range indicate	d for this fiscal rep	ort.	
Number of unique	individuals (or hou	seholds where not	available) in each	Priority Population	Group who:	
				r opaidion		

Priority Population Groups	Were homeless (Measures Cumulative Homelessness)	Were new to homelessness (Measures Inflow)	Returned to homelessness from housing (one or more times) (Measures Inflow)	Returned to homelessness from transitional status (one or more times) (Measures Inflow)	Returned to homelessness from unknown status (one or more times) (Measures Inflow)	State changed from inactive to active (one or more times) (Measures Inflow)
Overall homeless	0	0	0	0	0	0
Chronically homeless	0	0	0	0	0	0
Indigenous peoples	0	0	0	0	0	0
Priority Population Groups			Moved from homelessness to housing (one or more times) (Measures Outflow)	Status changed from homelessness to transitional (one or more times) (Measures Outflow)	Status changed from homelessness to unknown (one or more times) (Measures Outflow)	State changed from active to inactive (one or more times) (Measures Outflow)
Overall homeless			0	0	0	0
Chronically homeless			0	0	0	0
Indigenous peoples			0	0	0	0

Complete the Prior Living Situations table below for all individuals (or households where not available) that were homeless for the date range indicated for this fiscal report.

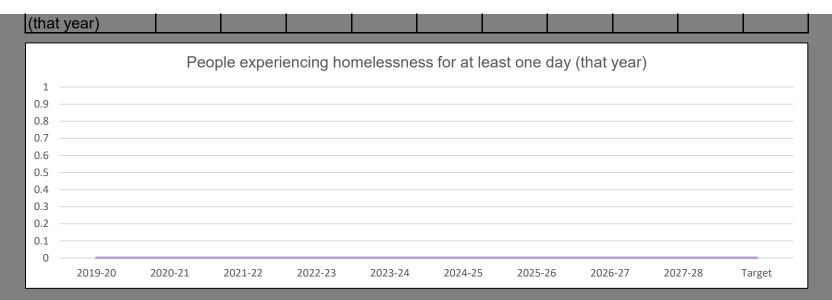
	Public Institutions	Transitional Housing	Permanent Housing	Unknown	Total	
New to homelessness	0	0	0	0	0	

Returned to homelessness	0	0	0	0	0
Total	0	0	0	0	0

COMMUNITY-LEVEL RESULTS OUTCOMES - CORE OUTCOMES

Outcome # 1: Fewer people experience homelessness overall (homelessness is reduced overall)

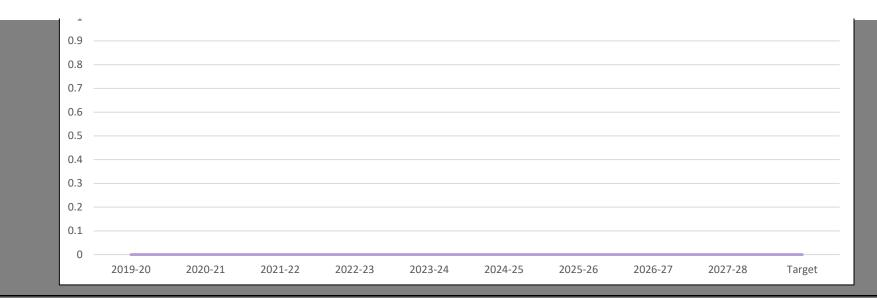
	2019-20	2020-21	2021-22	2022-23	2023-24	2024-25	2025-26	2026-27	2027-28	Target
People										
experiencing										
homelessness for	-	0	-	-	-	-	-	-	-	0
at least one day										



Outcome #2: Fewer people experience homelessness for the first time (new inflows into homelessness are reduced)

	2019-20	2020-21	2021-22	2022-23	2023-24	2024-25	2025-26	2026-27	2027-28	Target
People experiencing homelessness for the first time (that year)	-	0	-	-	-	-	-	-	-	0

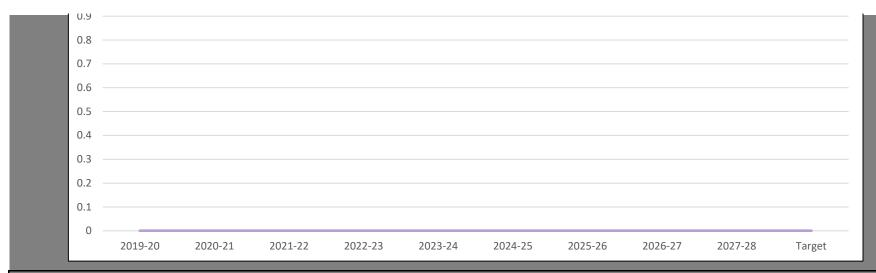
People experiencing homelessness for the first time (that year)



Outcome #3: Fewer people return to homelessness from housing (returns to homelessness are reduced)

	2019-20	2020-21	2021-22	2022-23	2023-24	2024-25	2025-26	2026-27	2027-28	Target
Returns to homelessness from housing (that year)	-	0	-	-	-	-	-	-	1	0

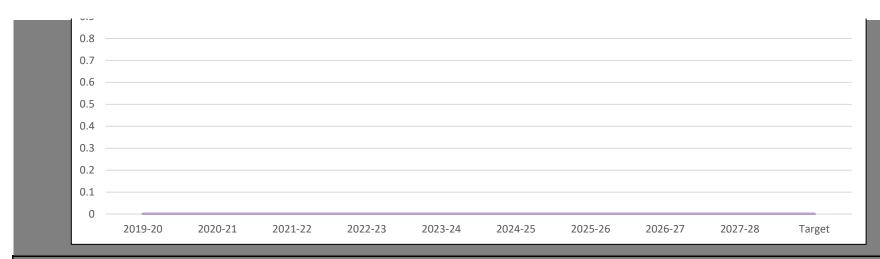
Returns to homelessness from housing (that year)



Outcome #4: Fewer Indigenous peoples experience homelessness (Indigenous homelessness is reduced)

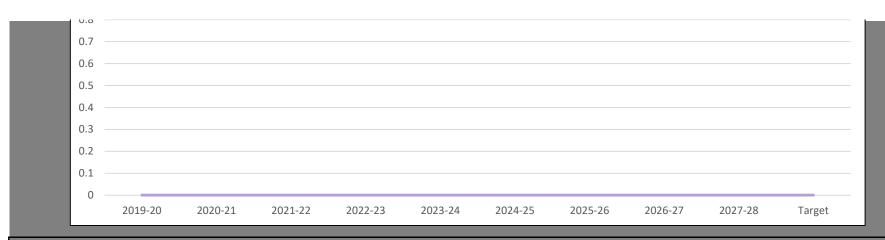
	2019-20	2020-21	2021-22	2022-23	2023-24	2024-25	2025-26	2026-27	2027-28	Target
Indigenous peoples experiencing homelessness for at least one day (that year)	-	0	-	-	-	-	-	-	-	0

Indigenous peoples experiencing homelessness for at least one day (that year)



Outcome #5: Fewer people experience chronic homelessness (chronic homelessness is reduced)

	2019-20	2020-21	2021-22	2022-23	2023-24	2024-25	2025-26	2026-27	2027-28	Target
People experiencing chronic homelessness for at least one day (that year)	-	0	-	-	-	-	-	-	-	0



Designated Community – Community Advisory Board

Note: You may list more than one name or organization for each sector. ESDC will not sell, distribute, trade or transfer your information to other government departments, businesses, institutions, organizations or individuals outside ESDC for any other purposes, unless required by law.

Sector	Community Advisory Board Member(s)
Service Canada (Ex-Officio Member)	Billie Dobereiner
Provincial/Territorial government	N/A
Local/Municipal government	lan Hanney, Melissa Fitzpatrick, Valerie Colasanti
Indigenous peoples and organizations	Deborah Munroe
Veterans Affairs Canada or veterans serving organizations	N/A
Organizations serving women/families fleeing violence	TBD
Youth and/or youth serving organizations (including Child Welfare Agencies)	Carrie McEachran
Organizations serving seniors	N/A
Newcomer serving organizations	N/A
Health organizations, including hospitals and other public institutions, and organizations focused on mental health and addictions	Kathy Bresett, Rhonny Doxtator
Individuals with lived experience of homelessness	N/A
Organizations serving individuals experiencing or at risk of homelessness	Myles Vanni
Private sector	N/A
Landlord associations and/or the housing sector	N/A
Other	

Community Advisory Board Chairs or Co-Chairs (if applicable):

I affirm that the above members of the Community Advisory Board have reviewed the attached Community Homelessness Report and that the majority of Community Advisory Board members approve of its content.

lan Hanney	OF FOR	14-Jun-21
Name	Signature	Date
Myles Vanni	Ly Coz Cami	19-Jul-21
Name	Signature	Date
Name	Signature	Date

Indigenous Homelessness - Community Advisory Board

Note: You may list more than one name or organization for each sector. ESDC will not sell, distribute, trade or transfer your information to other government departments, businesses, institutions, organizations or individuals outside ESDC for any other purposes, unless required by law.

Sector		Community Advisory	Board Member(s)
Service Canada (Ex-Officio Member)			
Provincial/Territorial government			
Local/Municipal government			
Indigenous peoples and organizations			
Veterans Affairs Canada or veterans serv			
organizations			
Organizations serving women/families fle	eing		
violence			
Youth and/or youth serving organizations			
(including Child Welfare Agencies)			
Organizations serving seniors			
Newcomer serving organizations			
Health organizations, including hospitals			
other public institutions, and organizations	S		
focused on mental health and addictions			
Individuals with lived experience of home	lessness		
Organizations serving individuals experie	ncing or		
at risk of homelessness			
Private sector			
Landlord associations and/or the housing	sector		
Other			
Community Advisory Board Chairs or a laffirm that the above members of the Community Homelessness Report and the approve of its content.	ommunity	Advisory Board have review	
Name	Signature		Date
Name	Signature		Date
Name	Signature		 Date